


More Precision

optoNCDT ILR // Laser distance sensors





- Non-contact distance measurement: more than 300m without reflector more than 3000m with reflector
- Excellent repeatability and linearity
- Short response time
- Compact sensor design
- Various interfaces
- Sighting laser for easy set up
- Excellent price-performance ratio

Laser distance sensors

Sensors in the optoNCDT ILR series are optoelectronic sensors for non-contact displacement, distance and also speed measurement. The large measuring range of the laser distance sensors enables measurements on critical surfaces such as, e.g. hot metal, from a safe distance or the regulation of large travel displacements with a small installation size. Measurements without wear and thus a long service life are made possible due to the noncontact measurement technique. Depending on the application, there are four series available with different focuses on accuracy and measuring speed.

The sensors are designed for operation with and without reflector and are thus very flexible to use. Due to their robust construction and compact design, the ILR sensors are used indoors and outdoors for many different measurement tasks, both for static as well as moving measurement objects. The exact positioning of the sensor can be performed easily due to the switchable sighting laser.

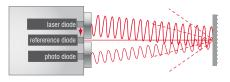
Time of flight measurement principle

The ILR102x, 103x, 110x, 115x and 119x sensors operate according to the time of flight measurement principle. A laser diode in the sensor produces short laser pulses which are projected onto the target. The light reflected from the target is recorded by the sensor element. The time of flight of the light pulse to the target and back determines the measurement distance. The integrated electronics in the sensor derives the distance using the time of flight and conditions the signal for the analogue and digital output. Sensors using this principle are not sensitive to external light.

P tstart time tstop

Phase comparison measuring principle

The ILR118x sensors operate according to the phase comparison principle. High frequency modulated laser light with low amplitude is transmitted to the target. Depending on the distance of the object, the distance changes the phase relationship between transmitted and received signal. Sensors using this principle operate with high accuracy for measurement distances up to 150 metres.



Compact & reliable Sensor ILR 1030/1031

- Measuring ranges 0.2 ... 50m
- Linearity ±20mm
- Repeatability <5mm
- Resolution 1mm
- Measurement with and without reflector

Meas	uring range	without refle	ector	
0.1m	1m	10m	100m	1000

■ Analogue output 4 ... 20mA

- Very compact plastic housing
- Easy adjustment with laser sighting
- Laser class 1 options available

■ IP67

Measuring range with reflector



Compact & fast ILR 1020/1100/1150

- Measuring ranges 0.2 ... 10m
- Linearity ±8 ... ±40mm
- Repeatability ±4 ... ±10mm
- Resolution from 0.1mm
- Fast response time



0.1m	1m	10m	100m	1000m	10000m

Page 6-7

Page 4-5





■ Interface RS422/SSI

■ Analogue output 4 ... 20mA

Sensor configuration via touch keys

Compact sensor design

IVICas	uning range i	WILLLEUGCIO			
0.1m	1m	10m	100m	1000m	10000m

Compact & fast (Reflector) ILR 1021/1101/1151

- Measuring ranges 0.2 ... 250m
- Linearity ±3 ... ±60mm
- Repeatability ±2 ... ±10mm
- Resolution from 0.1mm
- Fast response time



■ Interface RS422/SSI

- Analogue output 4 ... 20mA
- Compact sensor design
- Sensor configuration via touch keys

Measuring range with reflector 10000m

Page 8-9



Industrial Standard with high Precision ILR 1181/1182/1183

- Measuring ranges 0.1 ... 150m
- Linearity $\pm 2 \dots \pm 5$ mm
- Repeatability < 0.5mm
- Resolution 0.1mm
- Measurement with and without reflector

Measuring range without reflector

- Interface RS232/RS422/SSI/Profibus
- Analogue output 4 ... 20mA
- Integrated heating (option)
- Small spot diameter
- IP65



Page 10-11



High-Performance Sensor ILR 1191

- Measuring ranges 0.5 ... 3000m
- Linearity ±20 ... ±60mm
- Repeatability <20mm
- Resolution 1mm
- Measurement with and without reflector
- Distance and speed measurement

Measuring range without reflector

- Interface RS232/RS422/SSI/Profibus
- Analogue output 4 ... 20mA
- High measuring rate
- With integrated heating
- IP67

Measuring range with reflector

Page 12-13



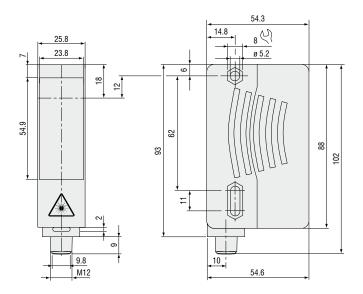
4


optoNCDT ILR 1030/1031



- Measuring range up to 15m on diffuse reflecting targets/50m on reflector
- Very short response time
- Small size
- Excellent price-performance ratio

The laser distance sensors ILR1030/1031 operate according to the time-of-flight technology. Thanks to this technology the sensors permanently offer – independent of environmental conditions such as surface characteristics, dark colour or present external light – accurate, reliable and clear as well as reproducible measurement results.





ILR103x: Analogue output and limit output programming via touch keys

Model		ILR1030-8	ILR 1030-8/LC1	ILR 1030-15	ILR1031-50	ILR1031-50/LC1	
	black 10%	0.2 2.5m	0.2 2.5m	0.2 5m	-	-	
Measuring range 1)	grey 18%	0.2 3.5m	0.2 3.5m	0.2 6m	-	-	
weasuning range "	white 90%	0.2 8m	0.2 8m	0.2 15m	-	-	
	reflector	-	-	-	0.2 50m (ILR-F	RF250/ILR-RF70)	
Linearity 2)		±20mm					
Resolution		1mm					
Repeat accuracy		<5mm					
Response time				10ms			
Laser class	meas. laser red 660nm	class 2	class 1	class 2	class 2	class 1	
Permissable ambien	t light			50,000lx			
Operation temperatu	ure 3)	-30° +50°C (humidity 5 - 95%, no condensation)					
Storage temperature	•			-30° +70°C			
Limit outputs		Q1/Q2 push-pull outputs					
Switching voltage				max. 30VDC			
Switching current				max. 100mA			
Analogue output			4 20mA	, short-circuit/overload	protected		
Temperature stability	1			≤0.25mm/°C			
Supply				10 - 30VDC, class 2			
Connection				connector M12x1, 4-pin			
Protection class		IP 65					
Material housing		Plastic ABS					
Waterial	window	Plastic pane					
Weight		90g					
Accessoires				page 14 - 15			

¹⁾ depending on target reflectivity, stray light effects and atmospheric conditions



optoNCDT ILR 103x-LC1 use a semiconductor class 1 laser. With this laser class no protection is needed.



optoNCDT ILR 1030/1031 operate with a wavelength of 660nm (visible, red). The maximum optical output is ≤ 1 mW. The sensors are classified in Laser Class 2. Class 2 lasers are not notifiable and a laser protection officer is not required either.

Spot diameter ILR 1030 / 1031

	ø10mm	ø15mm	ø50mm
	8m	15m	50m

with statistical spread of 95% when crossing O°C an additional heating may be required

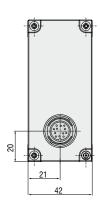


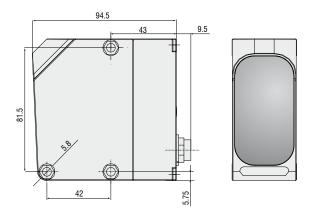
- Measuring range up to 10m on diffuse reflecting targets
- Short response time
- Excellent price-performance ratio
- Fast sensor set configuration via touch keys

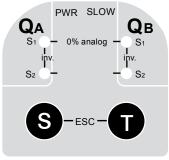
Gaging sensors of the series optoNCDT 1020/1100/1150 are designed for non-contacting measurements at distances of up to 10m. These measurements are required for position determination, attendance checking, type classification and for machine control in numerous fields of application.

Precise sensor alignment

The aiming laser can be turned on for accurate alignment of the sensor with the measurement object. For mounting the sensor a mounting bracket and a fine adjuster are available as accessories, which simplify the precise alignment of the sensor to the measurement object.



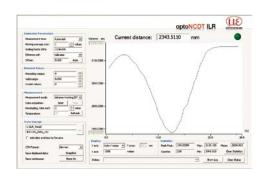




ILR1020: Limit switch programming via touch keys




ILR1100/ILR1150: Limit switch programming via software



Model		ILR1020-6	ILR1100-6	ILR1150-10	
	black 6%	0.2 2.5m	0.5 2m	0.5 3m	
Measuring range	grey 10%	0.2 6m	0.5 m 4m	0.5 7m	
	white 90%	0.2 6m	0.5 m 6m	0.5 10m	
Linearity		±40mm	±10mm	±8mm	
Resolution		1 5mm	0.1mm	0.1mm	
Repeatability		$\pm 10/\pm 15$ mm ¹⁾	±5mm	±4mm	
Response time		80/13ms ¹⁾	12ms	12ms	
Laser class	measuring laser	IR 905nm, laser class 1	IR 900nm, la	aser class 1	
Laser class	sighting laser		red 650nm, laser class 2		
Operation temperature 2)		-10° +50°C; -20° +5	50°C in continous operation (humidity 5	5 - 95%, no condensation)	
Storage temperature		-30° +75°C			
Limit outputs		QA/QB (max. 100 mA)			
Switching points		free adjustable (teach in) adjustable in 1-mm-steps			
Switching hysteresis		30mm	min. 20mm (adjustable)	min. 10mm (adjustable)	
Plausibility output		-	QP (max	c. 50mA)	
Service output		-	QS (max	c. 50mA)	
Serial interface		-	RS422 (2.9ms SSI - compatible (GRAY/BINÄ		
Bus interface		-	Profibus or DeviceNet via res	pective gateway (accessory)	
Analogue output			4 - 20mA		
Temperature stability		<1.2mm/°C	<0.5mm/°C	<±5mm absolute	
Supply			18 - 30 VDC		
Max. consumption			<3W at 24V		
Connection		5-pin connector M12	12-pin conr	nector M16	
Protection class		IP 67			
Material (housing)		ABS shock resistant			
Vibration	EN 60947-5-2	10 - 55 Hz, amplitude 1.5mm, period 5min. at resonant frequency or 55Hz, stress time 30min. per axis			
Shock	EN 60947-5-2	acceleration 30g, pulse duration 11ms, half sinusoid, 3 shocks/axis			
Weight		appr. 200g	appr.	230g	
Accessoires		page 14 - 15			

All data regarding accuracy and distance are based on the specified surface at constant ambient conditions and with a minimum operating time of 15 minutes.



optoNCDT ILR 1020/1100/1150 use a semiconductor class 1 laser (operating mode) and a semiconductor class 2 laser (setup mode). With these classes no protection is needed.

Spot diameter ILR1020



Spot diameter ILR1100/1150



¹⁾ slow/fast

 $^{^{\}mbox{\tiny 2)}}$ when crossing O°C an additional heating may be required

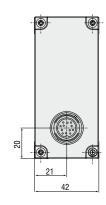


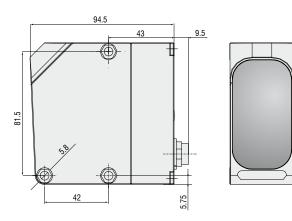
- Measuring ranges up to 250m with reflector
- Short response time
- Excellent price-performance ratio
- Fast sensor set configuration via touch keys

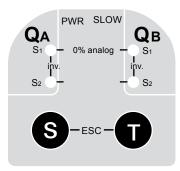
Distance sensors of the series optoNCDT 1021/1101/1151 are designed for non-contact measurements against objects up to 250m. These distance sensors need a special reflector on the measurement object with the sensor being matched to its reflective properties. The use of this reflector facilitates measurement distances of up to 250m with excellent accuracy.

Precise sensor alignment

The aiming laser can be turned on for accurate alignment of the sensor with the measurement object. With large measurement distances this laser is adjusted using the optical alignment aid available as an accessory. For mounting the sensor a mounting bracket and a fine adjuster are available as accessories, which simplify the precise alignment of the sensor to the measurement object



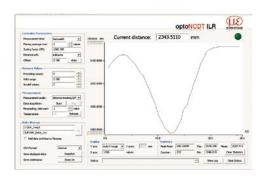




ILR1021: Limit switch programming via touch keys



ILR1101/ILR1151: Limit switch programming via software



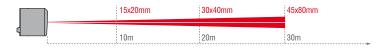
Model		ILR1021-30	ILR1101-50	ILR1151-250	
Magazzina ranga		0.2 30m	0.5 50m	0.5 250m	
Measuring range			reflector required for operation		
Linearity		±60mm	±5mm 1)	±3mm 1)	
Resolution		1 5mm	0.1 or 0.12	25mm	
Repeatability		±5/10mm ²⁾	±4mm	±2mm	
Response time		65/30ms ²⁾	12ms	3	
Laser class	measuring laser	IR 905nm, laser class 1	IR 900nm, lase	er class 1	
Lasei Ciass	sighting laser		red 650nm, laser class 2		
Operation temperature 3)		-10° +50° C; -20° +5	50° C in continous operation (humidity 5	- 95%, no condensation)	
Storage temperature			-30° +75°C		
Limit outputs			QA/QB (max. 100mA)		
Switching points		free adjustable (teach in)	adjustable in 1-	-mm-steps	
Switching hysteresis		30mm	min. 20mm (adjustable)	min. 10mm (adjustable)	
Plausibility output		-	QP (max. 5	50mA)	
Service output			QS (max. 5	50mA)	
Serial interface		-	RS422 (2.9ms at SSI - compatible (GRAY/BINÄR a		
Bus interface		-	Profibus or DeviceNet via respe	ective gateway (accessory)	
Analogue output		4 20mA	-	-	
Temperature stability		<1.2mm/°C	<0.5mm/°C	<±5mm absolut	
Supply			18 - 30 VDC		
Max. consumption			<3W at 24V		
Connection		5-pin connector M12	12-pin conne	ctor M16	
Protection class			IP 67		
Material (housing)			ABS shock resistant		
Vibration	EN 60947-5-2	10 - 55Hz, amplitude 1.5mm, period 5min. at resonant frequency or 55Hz, stress time 30min. per axi			
Shock	EN 60947-5-2	acceleration 30g, pulse duration 11ms, half sinusoid, 3 shocks/axis			
Weight		appr. 200g	appr. 23	30g	
Accessoires			page 14 - 15		

All data regarding accuracy and distance are based on the specified surface at constant ambient conditions and with a minimum operating time of 15 minutes. $^{\rm 0}$ min. distance 2m



optoNCDT ILR 1021/1101/1151 use a semiconductor class 1 laser (operating mode) and a semiconductor class 2 laser (setup mode). With these classes no protection is needed.

Spot diameter ILR1021



Spot diameter ILR1101/1151

	20x20mm	20x20mm 100x100mm 200x200m		500x500mm	
		10m	50m	100m	250m

²⁾ slow/fast

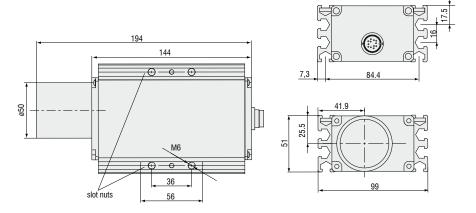
³⁾ when crossing O°C an additional heating may be required

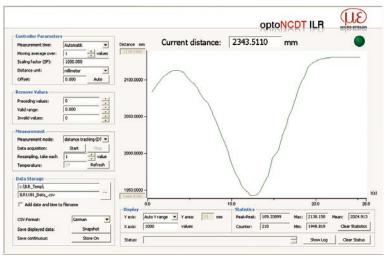


- Measuring range up to 80m on diffuse reflecting surfaces, up to 150m with reflector
- Option with integral heating
- Easy adjustment with laser sighting
- Precise measurement on various surfaces
- Practical mounting grooves for easy installation
- Accessories for harsh environments

Sensors in the optoNCDT ILR 1181/1182/1183 series are optoelectronic sensors for non-contact distance and displacement measurement for industrial applications. Both sensors operate according to the phase comparison principle, whereby higher precision can be achieved. They can be aligned and positioned in use with a visible laser beam with little effort.

The optoNCDT ILR 1182 series operates with a 50Hz measuring rate and is therefore suitable for fast processes. The mounting grooves on the housing offer flexible mounting options for many situations.





Configuration and measurement software for ILR1181 and ILR1182

Model		ILR1181-30	ILR1182-30	ILR1183-30		
	black 6%	0.4 17m				
Measuring range 1)	grey 10%	0.1 30m				
Measuring range	white 90%	0.1 50m				
	reflector		50 150m (reflector film ILR-RF118x)			
Linearity 2)		±2mm	(+15°C +30°C), ±5mm (-40°C	+47°C)		
Resolution			0.1mm			
Repeatability			≤0.5mm			
Response time 1)		100ms 6s	20ms 6s	20ms 6s		
Laser class (IEC 825-1/EN 60825	5-1)		red 650nm, laser class 2			
Operation temperature		-10°C + 47°	C (optional -40°C +47°C, with integration	grated heating)		
Storage temperature			-40°C +70°C			
Limit outputs		QA (max	. 500mA)	QA/QB (max. 500mA)		
Switching points		free adjustable				
Switching hysteresis		free adjustable				
Trigger input (not compatible with integral heating)		trigger edge and delay selectable, trigger pulse of max 24V				
Serial interface		RS232 or RS422 3) adjustable, max 38.4 kBaud		SSI interface (RS422), 24Bit, Gray-encoded, 50kHz 1MHz		
Profibus ³⁾			Profibus (RS485) 9.6kBaud 12MBaud ³⁾			
Operation mode		external triggering, single/continuous measurement, distance tracking				
Analogue output		4 20mA (16 Bit DA)				
Temperature stability		≤50ppm/°C				
Supply		10 30 VDC				
Max. consumption		<1.5W at 24 V (<	24W with heating)	3.2W at 24V (<26W with heating)		
Connection		12-pin M16		1 x 12-pin M16 2 x 5-pin M12 B-encoded		
Protection class		IP 65				
Material (housing)		aluminium strangeness profile, powder-coated				
Vibration/Shock		500g, 0.5ms, 1 shock/axis (DIN ISO 9022-30-08-1)				
VIDIALIONYONIUCK		10g, 6ms, 1000 shocks/axis (DIN ISO 9022-3-31-01-1)				
Weight		980g				
EMV			EN 61000-6-2, EN 55011			
Accessoires		page 14 - 15				

 $^{^{\}rm 1)}$ depending on target reflectance, ambient light influences and atmospheric conditions $^{\rm 2)}$ with statistical spread of 95% $^{\rm 3)}$ sensor configuration via profibus interface

Product identification

ILR 118x - 30 (x x)

Serial interface
0 = none
1 = RS232
2 = RS422 · 0= without heating 2= integral heating



optoNCDT ILR 1181/1182/1183 operate with a wavelength of 650nm (visible, red). The maximum optical output is \leq 1 mW. The sensors are classified in Laser Class 2. Class 2 lasers are not notifiable and a laser protection officer is not required either.

Spot diameter ILR1181/1182/1183

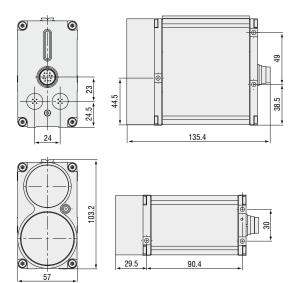
	ø11mm	ø35mm	ø65mm
	10m	50m	100m

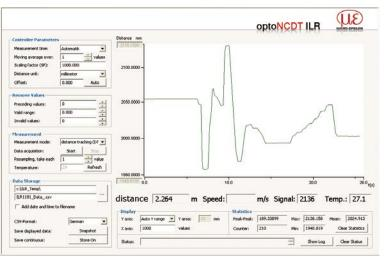


- Measuring range 500m in diffuse reflecting surfaces, up to 3000m with reflector
- Distance and speed measurement
- Integrated heating
- For fast measuring events
- Easy installation
- Accessories for harsh environments

Sensors in the optoNCDT ILR 1191 series are optoelectronic sensors for non-contact distance and speed measurement for industrial use. The sensor is designed for very large measuring ranges, with and without reflector. Due to the very high measuring rate of the sensor, moving objects can be measured easily. The sensor operates according to the laser pulse runtime principle and is therefore particularly well suited to applications with large distances.

Commissioning of the sensor is straightforward due to a variety of interfaces and easy mounting options. The optoNCDT ILR 1191 is fitted with an integrated heater for outdoor use. A sighting device is also integrated for alignment.





Configuration and measurement software for ILR1191

Model		ILR1191-300
	black 6%	1 150m
Measuring range 1)	grey 10%	0.5 200m
ivieasuring range 7	white 90%	0.5 300m
	reflector	300 3000m
Speed		0ms ⁻¹ 100ms ⁻¹
Linearity 2)		\pm 20mm (at measurement output 100Hz) \pm 60mm (at measurement output 2kHz)
Resolution		1mm
Repeatability		≤20mm
Response time	distance measurement	0.5ms
nesponse time	speed measurement	12ms
Laser class	measuring laser	905nm, laser class 1
Laser Class	sighting laser	635nm, laser class 2
Operation temperature		-40°C +60°C
Storage temperature		-40°C +70°C
Limit outputs		QA/QB (max. 200mA)
Switching points		free adjustable
Switching hysteresis		free adjustable
Trigger input		trigger edge and trigger delay programmable, trigger pulse max. 30V
Serial interface		RS232 and RS422 with 1.2kBaud 460.8kBaud SSI interface (RS422), 24Bit, Gray-encoded 50kHz 1MHz
Profibus		RS485, 9.6 kBaud 12MBaud
Operation mode		single/continuous measurement, external triggering (adjustable near field elimination), speed measurement
Analogue output		4 20mA (16 Bit DA)
Temperature stability		≤50ppm/°C
Supply		10 30 V DC
Max. consumption		<5W without heating, 11.5W with heating
Connection		1 x 12-pin M16, 2 x 5-pin M12 B-coded
Protection class		IP 67
Material (housing)		aluminium strangeness profile, powder-coated
Weight		800g (depends on equipment)
Vibration/Shock		500g, 0.5ms, 1 shock/axis (DIN ISO 9022-30-08-1)
VIDIALION/ONIOCK		10g, 6ms, 1000 shocks/axis (DIN ISO 9022-3-31-01-1)
EMV		EN 61000-6-2, EN 55011
Accessoires		page 14 - 15
0.1		

 $^{^{\}rm D}$ depending on target reflectivity, stray light effects and atmospheric conditions $^{\rm D}$ with statistical spread of 95%

Product identification ILR 1191 - 300 (0 x)

Serial interface -1 = RS232 2 = RS422 3 = RS232 + SSI 4 = RS232 + Profibus



optoNCDT ILR 1191 use a semiconductor class 1 laser (operating mode) and a semiconductor class 2 laser

(setup mode). With these classes no protection is needed.

Spot diameter ILR1191

measuring laser	45mm	155mm	240mm	538mm	5128mm
sighting laser	ø17mm	ø82mm	ø133mm	ø307mm	ø3007mm
	10m	75m	125m	300m	3000m

Setup and configuration software

Software for easy configuration of the sensor is included as standard. All settings can be conveniently performed with this using a Windows interface on a PC. The sensor parameters are transmitted to the sensor via the serial port and can also be saved if required. The software also contains a module which can display and store the measurement results. The connection to the PC is made using the respective sensor cable with a USB converter.

Software download free of charge from

www.micro-epsilon.com/download

CSP 2008: universal controller for multiple sensor signals

Inputs/Outputs sensors

2 sensor connectors (16 pin)

Digital

1x Ethernet (PC 100MBit); 1x EtherCAT; 1x RS422 (SPS max. 1.5Mbaud); 2 terminal strips (13 pins)

Analogue

voltage 0...5V, scalable via software 0...10V, -5...5V, -10...10V), electrically insulated, 100kHz, 16Bit

Functions

Filter: moving average 1...1024/recursive 1...32768/median 3/5/7/9 zero, master; trigger (measuring value, edge, gate, software); automatic sensor detection (digital interface) scaleable measuring ranges; synchronisation

Limits

OG, UG, OW, UW, OK

Calculation

A,B; A+B; A-B; -A-B; K-A-B; K+A+B; K+A-B; K+A; K+B; K(A+B); K(A+k*B)

Accessories

Supply and output cable ILR10xx

■ PC1000-2 length 2m

■ PC1000/90-2 length 2m, 90°-connector

■ PC1000-5 length 5m

■ PC1000/90-5 length 5m, 90°-connector ■ PC1000/90-10 length 10m, 90°-connector

Supply and output cable ILR11xx

■ PC1100-3 length 3m

■ PC1100/90-3 length 3m, 90°-connector

■ PC1100-5 length 5m

PC1100/90-5 length 5m, 90°-connector

■ PC1100/10 length 10m

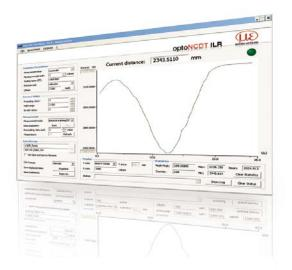
PC1100/90-10 length 10m, 90°-connector

PC1100/20 length 20m

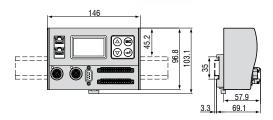
■ PC1100/90-20 length 20m, 90°-connector

■ PC1100/30 length 30m

■ PC1100/90-30 length 30m, 90°-connector







FC1100 connector FC1100/90 connector, 90°

Configuration cable ILR118x and ILR1191:

PC1100/90-3/RSxxx length 3m, D-Sub for RS232 and RS422,

integrated power supply

Profibus

■ PBLR1100

■ PBC1100-I/O-5 Profibus input and output cable, 5m ■ PBC1100-I-5 Profibus input cable, 5m ■ PBC1100-I-10 Profibus input cable, 10m ■ PBC1100-O-5 Profibus output cable, 5m ■ PBC1100-O-10 Profibus output cable, 10m ■ PBFC1100 Profibus plug PBMC1100 Profibus connector

Profibus load resistance ■ ILR-M-PB/USB Profibus/USB module and service software

for ILR1183 1191

Accessories // Applications

Accessories ILR 10xx/110x/115x

 ILR-RF250
 reflector film 250x250mm (ILR 10x1 / 1101 / 1151)

 ILR-R250
 reflector 250x250mm (ILR 10x1 / 1101 / 1151)

 ILR-R460
 reflector 460x460mm (ILR 10x1 / 1101 / 1151)

 ILR-R540
 reflector 540x540mm (ILR 10x1 / 1101 / 1151)

ILR-MA90 mounting bracket (not ILR 103x)

■ ILR-FA1 fine adjustment for mounting bracket (not ILR 103x)

ILR-AA1 aligning aid (not ILR 103x)

Accessories ILR 118x/1191

ILR-MP1191 mounting plate for ILR1191ILR-AA1191 aligning aid for ILR1191

ILR-PT1191 protection tube, 100mm for ILR1191
 ILR-RF118x reflector film 250x250mm for ILR1181X

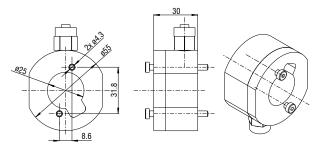
ILR-MT118x mounting clamp for ILR118x
 ILR-MP118x mounting plate for ILR118x
 ILR-MTN118x slot nuts for ILR118x
 ILR-FBV118x air purge collar for ILR118x
 ILR-PG118x protection glass for

Display and signal processing units

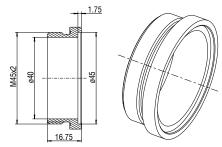
DD241PC digital process display, 1 analogue input
 DD245PC digital process display, 2 analogue inputs

DD214NA display for SSI-sensors

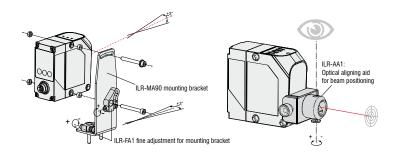
CSP2008 universal controller for multiple signals




ILR-FBV118x air purge collar for ILR118x



ILR-PG118x protection glass for ILR118x



Applications



Numerous measurement tasks on gantry cranes must be performed: Positioning of the trolley, detection and dimensioning of containers and monitoring of the minimum clearance between the cranes. The ILR1191 with a very large measuring range and low response time is designed for these measurement tasks.



Acquisition of coil diameters The quantities of steel, paper and fabric wound on and

The quantities of steel, paper and fabric wound on and off are monitored via the acquisition of coil diameters using laser probes.



Level measurement in container, tanks and silos The quantities of steel, paper and fabric wound on and off are monitored via the acquisition of coil diameters using laser probes.

High performance sensors made by Micro-Epsilon



Sensors and systems for displacement and position



Sensors and measurement devices for non-contact temperature measurement



2D/3D profile sensors (laser scanner)



Optical micrometers, fibre optic sensors and fibre optics



Colour recognition sensors, LED analyzers and colour online spectrometer



Measurement and inspection systems

